## Multiconsult ASA (OSLO: MULTI)

Handelsbanken Nordic Small & Mid Cap Seminar 2024

4 June 2024

# Introduction and highlights

GRETHE BERGLY | CEO



### **KEY FIGURES** | **FY 2023**

NET OPERATING REVENUES

**4 802**NOK million
14.6% y-o-y

EBITA

**419.5**NOK million
EBITA margin 8.7%

EBITA adjusted

**446.2**NOK million
EBITA adj margin 9.3%

BILLING RATIO

**70.8** per cent 0.2pp y-o-y

ORDER INTAKE

**6 926**NOK million 33.3% y-o-y

EPS

11.56

NOK per share

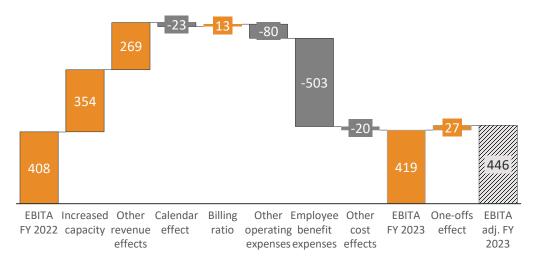


The Verket, Grønnlikaia, Oslo III: A-LAB

### FINANCIAL HIGHLIGHTS | FY 2023

- Net operating revenues of NOK 4 802.5 million, an increase of 14.6% y-o-y
- Organic growth in net operating revenues was 12.1%
- EBITA of NOK 419.5 million (408.5), equal to an EBITA margin of 8.7% (9.8)
- EBITA adj of NOK 446.2 million (408.5)
- EBITA adj margin equal to 9.3% (9.8)
- Other opex\* ratio 16.5% compared to 17.0% in 2022
- High order backlog of NOK 4 883 million
- Billing ratio of 70.8%
- Reported profit for the period was NOK 316.6 million (303.0)
- Earnings per share 11.56 NOK (11.06)
- Proposed dividend of NOK 8.00 per share as ordinary dividend

Consolidated key figures NOK million	FY 2023	FY 2022	Change
Net Operating Revenues	4 802.5	4 189.2	14.6%
EBITA	419.5	408.5	2.7%
EBITA margin %	8.7%	9.8%	(1.1pp)
EBITA adj.	446.2	408.5	9.2%
EBITA adj. margin %	9.3%	9.8%	(0.5pp)
Order intake	6 926	5 195	33.3%
Order backlog	4 883	3 608	35.4%
Billing ratio	70.8%	70.6%	0.2pp
Number of employees	3 749	3 353	11.8%
Full-time equivalent (FTE)	3 388	3 134	8.1%



### KEY FIGURES | 1Q 2024

### NET OPERATING REVENUES

**1 367**NOK million 4.3% y-o-y

#### **EBITA**

136.8 NOK million EBITA margin 10.0%

#### BILLING RATIO

**73.5** per cent 2.5pp y-o-y

#### ORDER INTAKE

**1 847**NOK million
-28.2% y-o-y

In the first quarter 2023 an order intake, of NOK 1 070 million was for the new Rikshospitalet and Aker hospital



Campus Kvadraturen, Oslo III: A-lab

## STEADILY IMPROVING PERFORMANCE

- Good overall performance with improved earnings
- Increased net operating revenues and strong organic growth
- High activity with improved billing ratio
- Stabile demand for our services
- Multiple strategic acquisitions announced last year
- High employee co-ownership
- Welcomed over 700 new employees during 2023
- Multiconsult top ranked as preferred employer
- Good sales and a high order backlog



Longyearbyen folk high school Photo: Martin Nerhus Øen - Hæhre Arctic AS







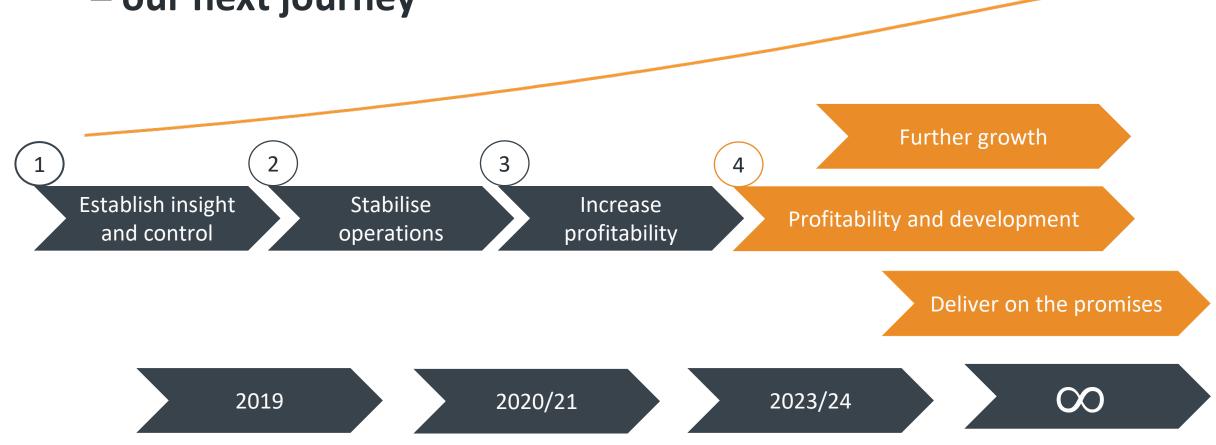
Norwegian
powerhouse with
services performed by
3 700 skilled
architects and
engineers

Architecture,
consulting and
engineering
within the
construction industry
in Norway and abroad

> 10 000 projects for > 4 500 public and private clients in more than 20 countries annually

### **Staying ahead**

our next journey



### STABILISED AND DEVELOPMENT



- Profitability in line with target
- Four consecutive years within growth ambition
- Cost control
- Strengthened through strategic M&A
- Strong EVP team

### POSITIONED FOR FURTHER GROWTH



- Solid market position
- Strong position towards the green shift – net zero enabler
- Strong and diversified client base, with long term relations
- Strong order backlog
- Position at top tier as preferred employer
- Excellence through awards and recognition

### FINANCIAL RETURN



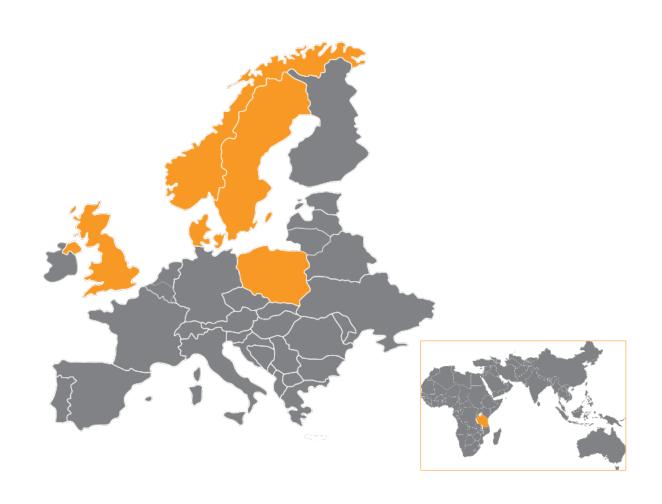
#### Period 2020-2023

- EBITA of NOK 1.5 billion
- EBITA margin of 9.4%
- Average annual growth 7.0%
- Paid out dividend NOK 850 million
- Average payout ratio of 77% of net profit

### **MULTICONSULTS MARKET**

Architecture, consulting and multidisciplinary engineering within the construction industry

- > 4 500 CLIENTS
- > 10 000 PROJECTS
- > 20 COUNTRIES









STRATEGIC POSITION



**MARKET** 

### **STRATEGIC ACQUISITIONS 2021-2024**













**PLANTEKNIKK AS** 

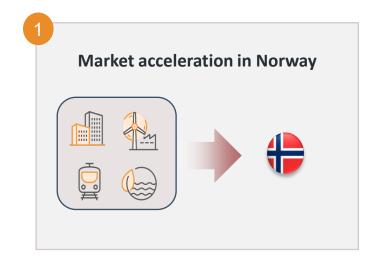


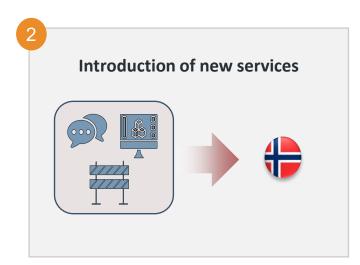




- # 1 position within buildings and properties
- # 1 position in integrated consultancy and architecture services in Norway
- Strengthened market position geographically
- Strengthened position throughout the value chain

### **STRATEGY - GROWTH**







### **GOALS | STRATEGIC POSISTIONS**



We enable value-creating projects
-when the customer succeeds, we succeed



We shape the industry as an integrating player



Preferred partner towards the green shift



We create an environment where competence is nurtured and thrives



We challenge tradition and recognise opportunities to innovate new business



### **OUR POSITION**





#1







New Aker hospital, Oslo III: Helse SørØst / Team Aker

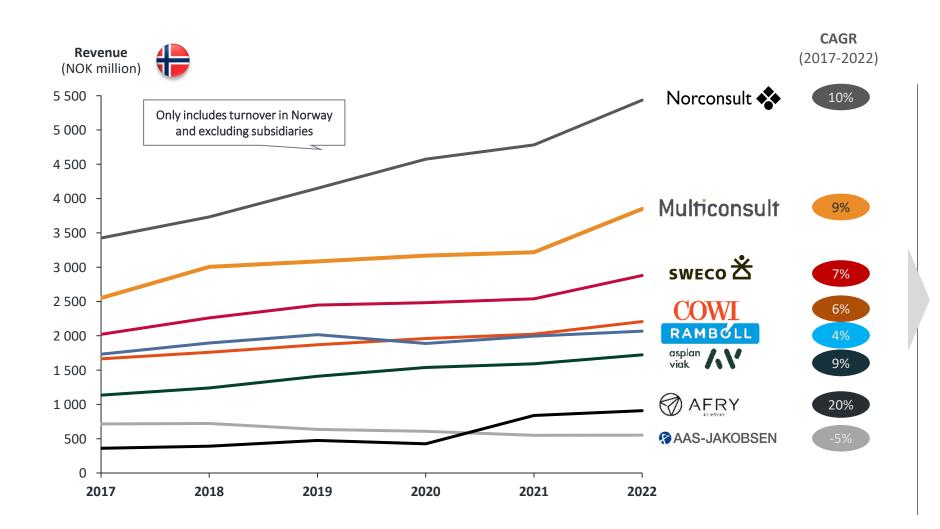
### **NORWAY | MARKET SHARE**

Engineering ~ 14%

Architecture ~ 15%



### **MULTICONSULT AMONG NORWEGIAN PEERS**



Comment

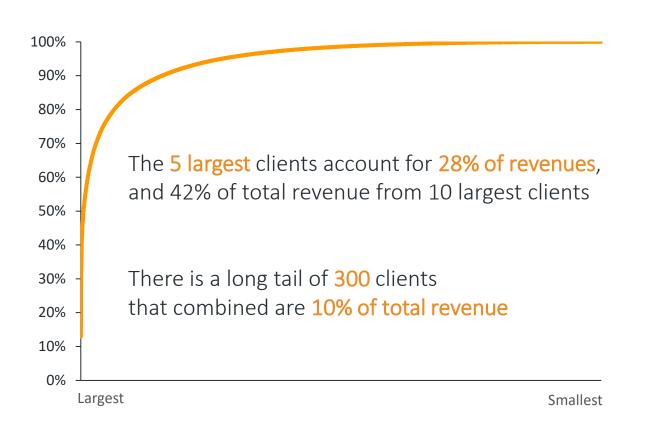
Strong #2 position

Growth back on track

Gaining market share

## A FEW KEY CUSTOMERS CONSTITUTE THE MAJORITY OF MULTICONSULT'S TOTAL REVENUE

#### **DISTRIBUTION OF CLIENTS BY REVENUE**



#### LARGE AND STRATEGIC CLIENTS

























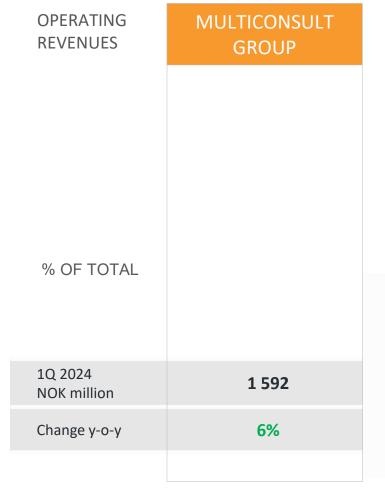


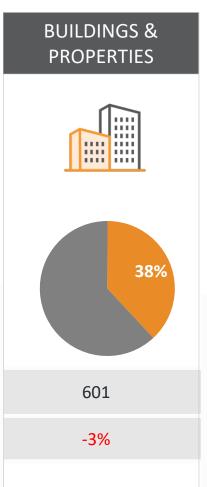


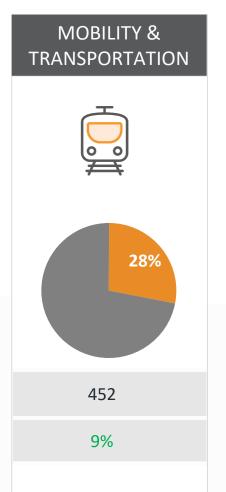


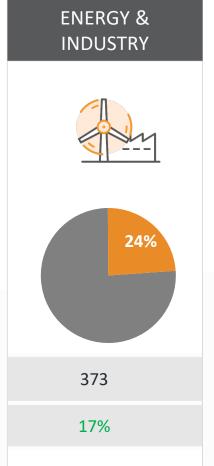


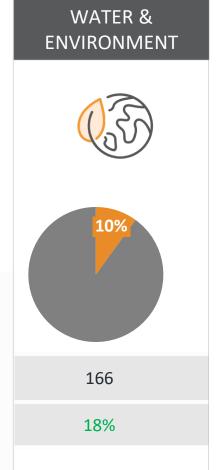
### **MARKET STRUCTURE**











### **BUILDINGS & PROPERTIES**

#### KEY DRIVERS IN THE MARKET

- Population growth
- Public investment plans
- Private sector demand
- Energy saving and sustainability
- Taxonomy and EU directives

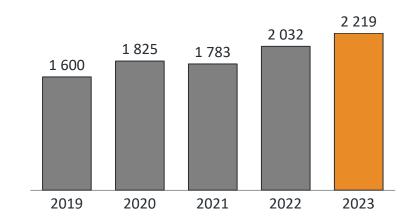


- Norwegian Hospital Construction Agency
- The Norwegian Directorate of Public Construction and Property
- Norwegian Defence Estates Agency
- Municipalities

**CLIENTS** 

- Private property developers
- Private contractors

#### OPERATING REVENUES 2019-2023 | NOK million



#### MARKET OUTLOOK

- All time high order backlog
- Diversified and uncertain market outlook
- Cool-down in housing and real-estate
- Increased investment in defence
- Stable demand for building transformation projects

#### MARKET POSITION

- Leading position within integrated architecture and building design in Norway
- #1-position hospital
- #1-position HVAC
- #1-position geotechnical

Multiconsult

### **MOBILITY & TRANSPORTATION**

#### KEY DRIVERS IN THE MARKET

- Political priorities
- Public investments plans
- National transport plan
- Sustainable transport solutions
- Modernisation of urban areas



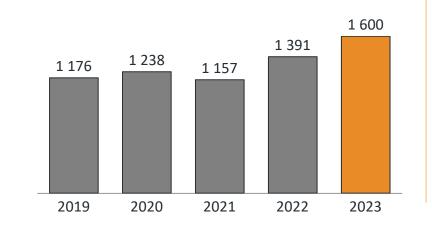
#### MARKET OUTLOOK

- High order backlog
- Stable public investment plans
- Significant demand for infrastructural investments
- Increased investments within sustainably urban development

#### **CLIENTS**

- Norwegian Public Roads Administration
- Bane NOR
- Private contractors
- Counties and municipalities

#### OPERATING REVENUES 2019-2023 | NOK million



#### MARKET POSITION

- A leading position in Norway within road, rail and light-rail design
- Preferred partner for several major contractors
- #1-position within geotechnical design of infrastructure projects

### **ENERGY & INDUSTRY**

#### KEY DRIVERS IN THE MARKET

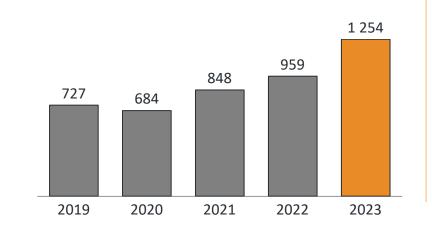
- Electrification of societies
- Increased demand for renewable energy
- Grid capacity
- Industrial transformation towards the green shift



#### **CLIENTS**

- Statnett
- Statkraft
- Equinor
- Aker BP / Aker Solutions
- Grid and power plant operators
- International investment institutes

#### OPERATING REVENUES 2019-2023 | NOK million



#### MARKET OUTLOOK

- All time high order backlog
- High investment in grid infrastructure
- Development of a Norwegian offshore wind industry
- High ambitions for green energy solutions
- Lack of access to renewable energy is a challenge

#### MARKET POSITION

- A leading position within development of the nation grid
- A leading position within hydro power in East Africa
- #1-position within solar and smart grid
- #1-position within electrification and energy plants

Multiconsult

### **WATER & ENVIRONMENT**

#### KEY DRIVERS IN THE MARKET

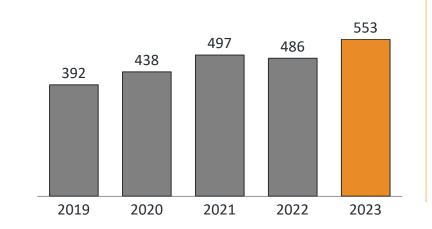
- Public investment plans
- Climate change
- New EU and national regulations
- Large maintenance backlog of infrastructure
- Nature and natural diversity



#### **CLIENTS**

- Counties and municipalities
- The Norwegian Water Resources and Energy Directorate
- The Norwegian Coastal Administration
- Norwegian Public Roads Administration
- Private contractors
- Private property developers

#### OPERATING REVENUES 2019-2023 | NOK million



#### MARKET OUTLOOK

- High order backlog
- Increased investment within water distribution and wastewater treatment
- Strong development within nature hazards and flood protection
- High attention towards quick clay and land slides

#### MARKET POSITION

- A leading position within water and environmental consulting and design
- #1-position marine environment and geotechnical investigations
- #1-positon within authority planning and approval processes

Multiconsult

### Transformation and urban development



We must create cities where people thrive and facilitate climate-friendly choices





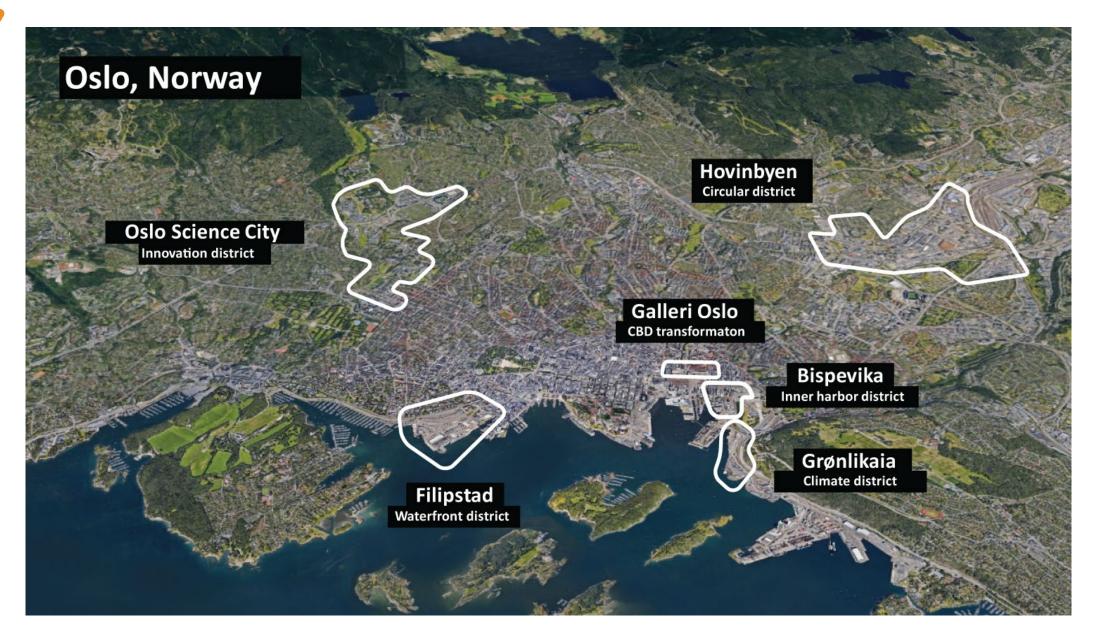
We must create cities that restore nature, and are in balance with natural systems



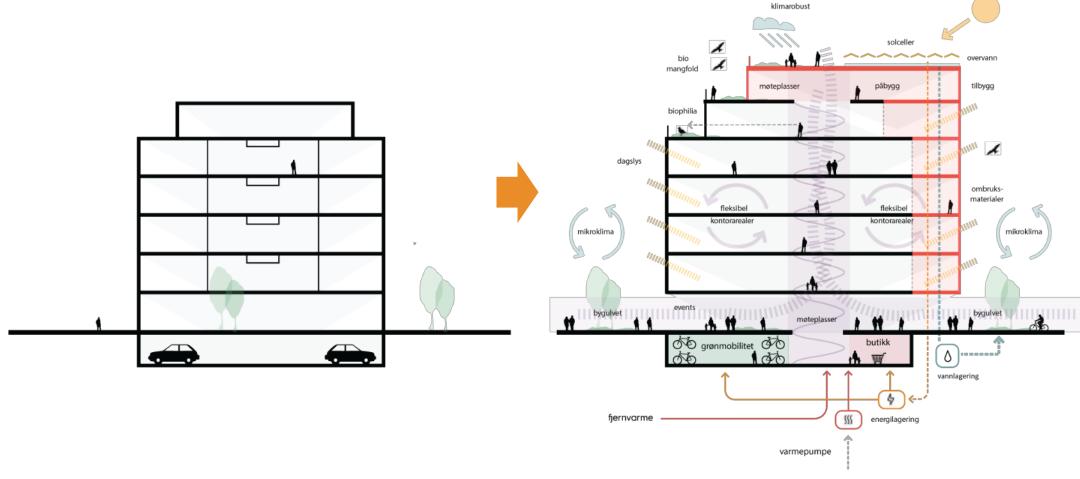


We must reduce greenhouse gas emissions for the existing and future built environment





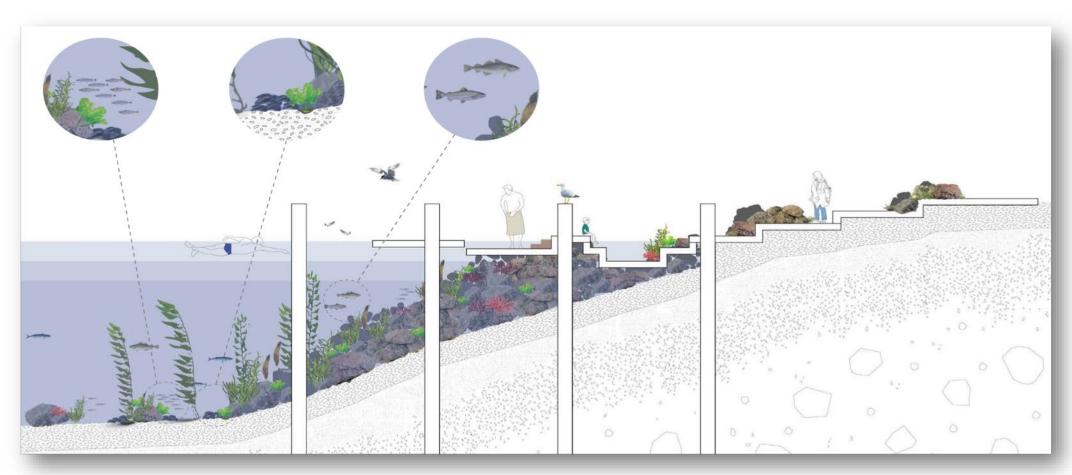
## THE OFFICE OF THE FUTURE AS AN INTEGRATED PART OF THE SUSTAINABLE CITY



A typical existing office building

...transformed and rehabilitated into an active and sustainable city office!

### **VALUE CREATION IN THE BLUE-GREEN SECTOR**



### **GALLERI OSLO**



### **URBAN DEVELOPMENT**

#### From this



#### To this



Illustration: A-lab



Renewable energy

Power systems and electrification

Sustainable fuels and energy storage

Process facilities

Marine structures









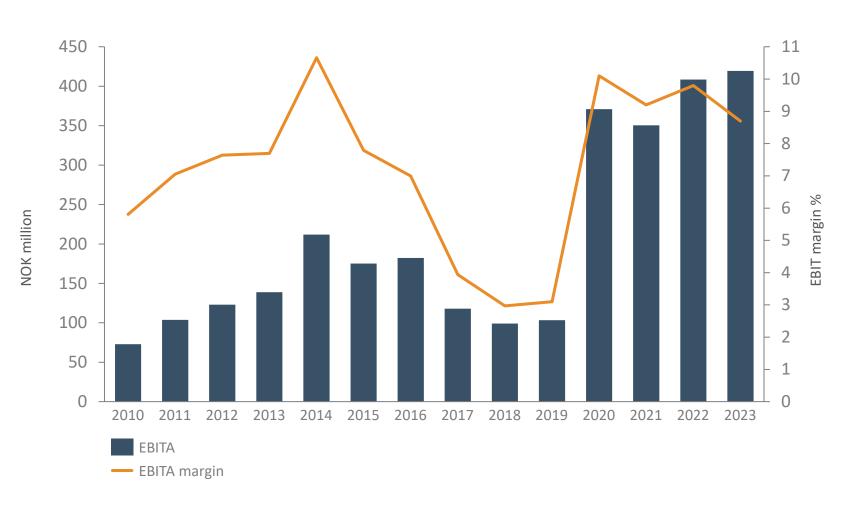


### **TARGET | PROFITABILITY**

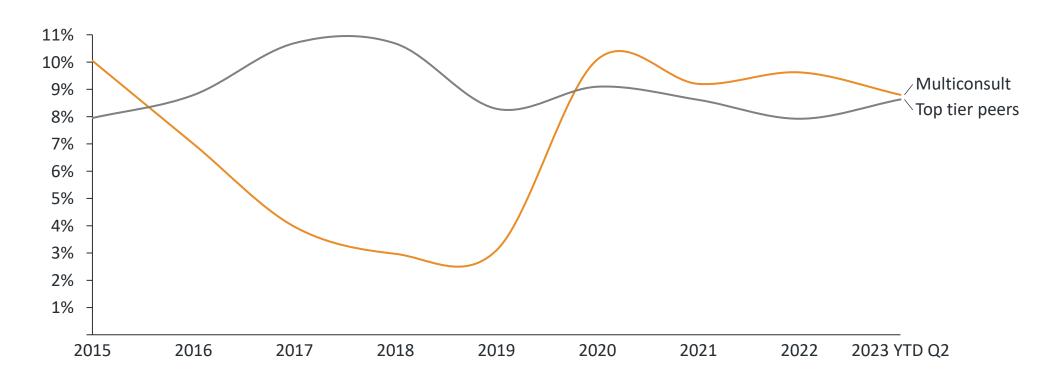
EBITA
Margin\*

10%

<sup>\*</sup>measured on an annual basis, exclusive extraordinary items



### STABLE PERFORMANCE AMONG-TOP PLAYERS IN THE INDUSTRY

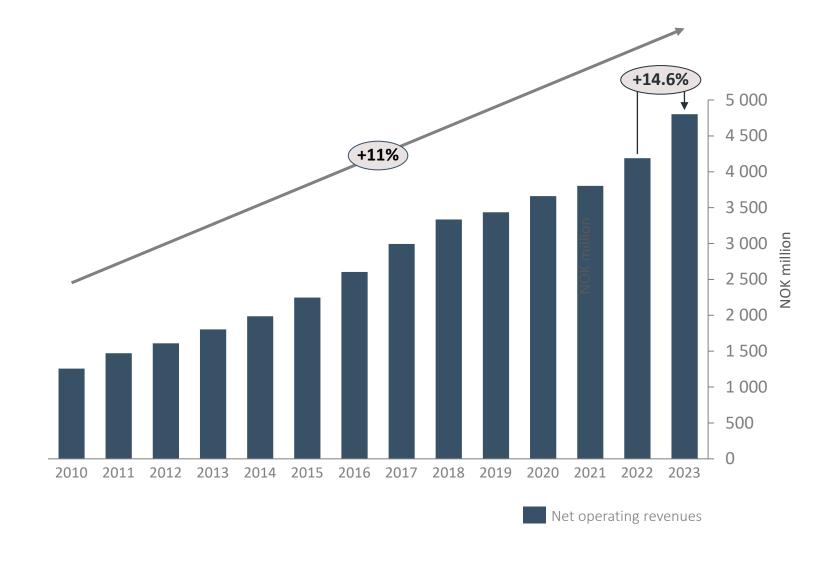


Source: Annual/quarterly reports

EBIT/EBITA as percentage of net operating revenues – reporting varies somewhat between companies; top tier peers including listed competing companies among top three; YTD including relevant reported quarters

### **AMBITION | REVENUE GROWTH**

Ambition of CAGR 8-10% revenue growth over the cycle\*, including M&A



### TARGET | GEARING AND EQUITY

- Maintain financial strength
- Taking into consideration:
  - Financial position and balanced loan portfolio
  - Expected organic investment requirements, M&A considerations
  - Seasonal change in working capital
  - Market outlook and uncertainty
- Predictable and stable dividend policy

Gearing ratio

Normal: 1.0 - 2.0x

max 2.5x

Special: 3.0x up to 18 months

**Equity ratio** 

> 25%

# CLOSING AND Q&A

GRETHE BERGLY | CEO OVE B. HAUPBERG | CFO



### FINANCIAL CALENDAR

#### FINANCIAL YEAR 2024

2Q and 1H - 2024 results | 21 Aug 2024

3Q - 2024 results 06 Nov 2024



The Parkside, Gothenburg, Sweden III: Visulent / LINK Arkitektur

### THANK YOU FOR YOUR ATTENTION

Investor relations in Multiconsult ASA

E-mail: IR@multiconsult.no Web: multiconsult-ir.com

## Multiconsult